


Technical specifications L26



Leader L26

In this documentation you will find information about:

- Placement
- Connection
- · Active/Passive switch
- Maintenance
- Options
- Dynamic Damping Control
- Recommendation
- Technical specifications

Placement

The L26 is designed to be placed on the floor, in front of the musician. The L26 cabinet has a twin angle design, making positioning in 2 angles possible; 45 degrees and 60 degrees.

Connection

The L26 has two 4-pole Speakon connectors. If you use the L26 cabinet in 'passive' mode, read the mentions below the connectors. If used in 'active' mode, read the mentions above the connectors (Caution: Incorrect connection when used in 'active' mode can cause damage to the loudspeaker components).

Active/Passive switch

The 'active/passive' switch is located on the connector-panel of the L26 cabinet. This switch is submerged to avoid mistakenly switching of the 'active/passive' mode (Caution: Never switch to another mode when the cabinet is in use!).

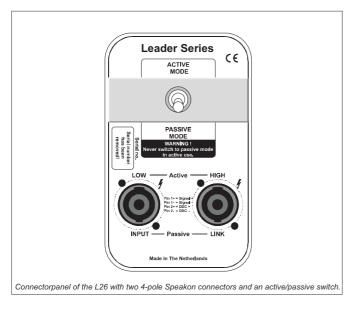
Maintenance

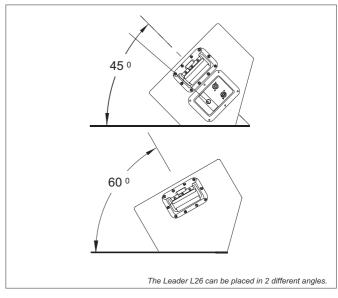
Maintenance on the L26, especially on the drivers and filters is best left to official Stage Acoustic service personnel.

However, cleaning of the housing can easily be done by yourself with a damp, non fluffing cloth.

Options

The L26 is standard finished in SA Black and is also available in any possible RAL color (Multi Color Option™). For road use there is also a flightcase available.

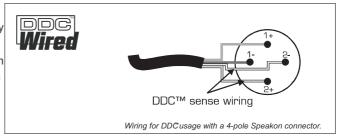




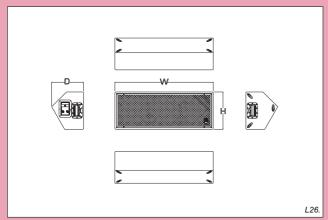
Dynamic Damping Control DDC™

For absolute top quality sound reproduction, the L26 is completely pre wired for Dynamic Damping Control™

The DDC[™] system is based on 2 loudspeaker wires that return from the speaker to the (SA) amplifier. Through these "sense wires" the amplifier can compensate the speaker cable and connector resistance, ensuring maximum control over the speaker cone movement.



Technical specifications	Passive mode	Active mode
Frequency response	: 80 Hz - 30 kHz (+/- 3dB)	
Drivers	: 2 x SA 1202 LF driver; 1 x SA 8535C MF/HF driver	
Cross-over frequency	: 1300 Hz	
Nominal impedance	: 4 Ohm	4 Ohm (LF) 13 Ohm (HF)
Sensitivity @ 1W/1m	: 102 dB	102 dB (LF) 107 dB (HF)
Max. RMS power	: 800 W	800 W (LF) 60 W (HF)
Max. Peak power	: 2000 W	2000 W (LF) 1000 W (HF)
SPL program/peak (dB)	: 131/135	131/135 (LF), 125/137 (HF)
Dispersion (2 kHz H x V)	: 70° x 40°	
Color	: SA Black, other colors on request	
Front	: Expanded metal grille + acoustic transparent cloth	
Connectors	: 2 x 4 pole Speakon; 1 x Input, 1 x Link	
Physical dimensions (h x w x d)	: 380 x 1002 x 325 mm (15.0 x 39.4 x 12.8 in.)	
Weight	: 44 kg (97 lb)	





Stage Acoustic Lagedijkerweg 13 1742 NB Schagen The Netherlands Tel: +31 (0)224 712035 E-mail: info@StageAcoustic.nl © Copyright Stage Acousti

The information in this document is continually being developed. Whilst every effort has been made to make it as accurate as possible, no warranty of accuracy is made or implied by the makers. Stage Acoustic shall have neither liability, nor responsibility to any person or entity with respect to loss or damages in connection with or arising from the information contained in this document.

WWW.stageacoustic.nl

We Set The Tone . . .